

#### MACHINE SIZES (Seal Width x Height)

- 450mm x 360mm
- 650mm x 460mm
- 850mm x 460mm
- 1050mm x 460mm

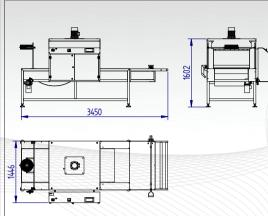
Custom sizes up to 2500mm Power rating from 18kw up to 54kw

# **SPECIFICATIONS**

SIMPLE STAND ALONE TUNNEL TO BE USED IN CONJUNCTION WITH VARIOUS TYPES OF SPECIALISED SEALERS SIZE. SPEED DEPENDENT ON APPLICATION

- Tunnel height up to 1200mm
- Tunnel length up to 4000mm
- Belt type I Metal Mesh | Plastic module | Rollers
- Aftercooling fans





## MACHINE SIZES (Seal Width x Height)

- 450mm x 360mm
- 650mm x 460mm
- 850mm x 460mm
- 1050mm x 460mm

Custom sizes on request Power rating from 18kw up to 54kw

## **SPECIFICATIONS**

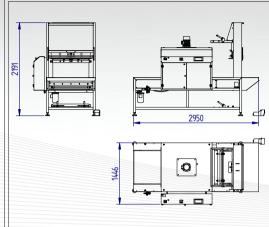
ENTRY LEVEL WRAPPER WITH PIVOT BAR SEALER, FLEXIBLE AND SIMPLE IN OPERATION SUITED TO A WIDE VARIETY OF PRODUCTS

Speed (pack dependent) 2-3 packs per minute | 2,5mm seal with hot cut | Single film roll holder

- Belt type I Metal Mesh | Plastic module | Rollers
- Aftercooling fans







### MACHINE SIZES (Seal Width x Height)

- 450 x 360mm
- 650 x 460mm
- 850 x 460mm
- 1050 x 460mm

Custom sizes on request Power rating from 18kw up to 54kw

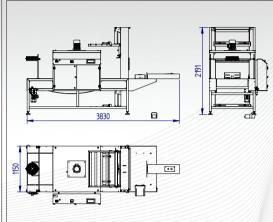
## **SPECIFICATIONS**

ENTRY LEVEL MANUAL SLEEVE SEALER FOR WRAPPING OF LOOSE PRODUCT AND TRAYS.

Speed ( pack dependent ) 4 - 6 packs per minute | 2,5mm seal with hot cut | Top and bottom film roll holders

- Belt type I Metal Mesh | Plastic module | Rollers
- Product guides on deck
- Loading jigs
- Aftercooling fans





### MACHINE SIZES (Seal Width x Height)

- 450mm x 360mm
- 650mm x 460mm
- 850mm x 460mm
- 1050mm x 460mm

Custom sizes on request Power rating from 18kw up to 54kw

### **SPECIFICATIONS**

SEMI AUTOMATIC SLEEVE SEALER WITH PNEUMATIC RAM PUSHER. SUITED TO RUNNING LOOSE PRODUCT, TRAYS AND STACKED PRODUCT.

Speed (pack dependant), 10-12 packs per minute | 2,5mm seal with hot cut | Top and bottom film roll holder | Product pack clamp

Adjustable pusher face with guides | Automatic film feed | Striker plate | footswitch activation | Automatic Film Feeds | Pack Cooling Fans

- Belt type I Metal Mesh | Plastic module | Rollers
- Product guides on deck
- Stop/Start Tunnel Conveyor
- Post Seal Bar guides

